

# Actividades de verano 2017

Nombre y apellidos:
Curso: Grupo:

# 1º Ed. Primaria Natural Science


## **UNIT 0: MEET ME**

Draw and write.

Student Card	
Name :	
Class :	
Age :	
Address :	
Birthday :	
Hobby:	

## **UNIT 1: ALL ABOUT ME**

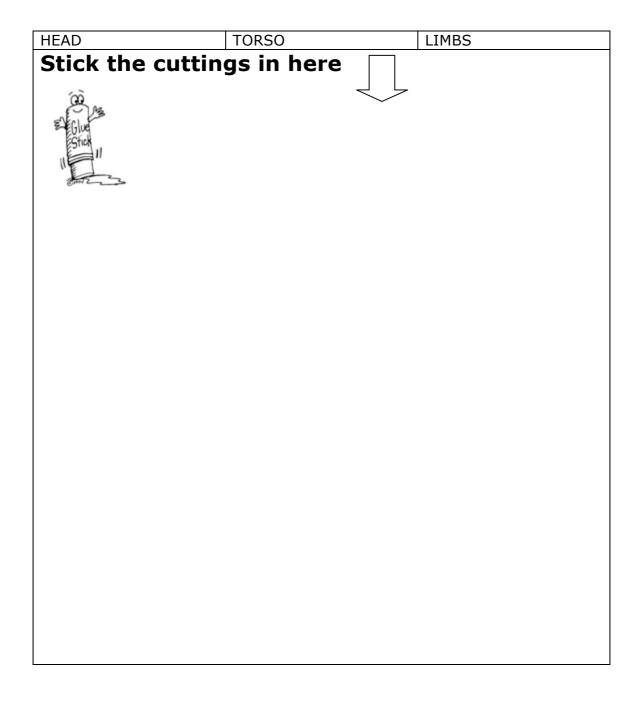
- I. Cut out the body parts.
- 2. Paste them on a piece of paper to make a body.



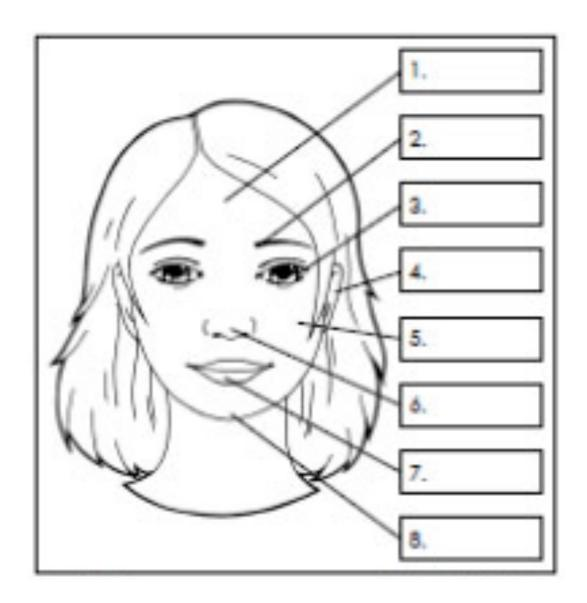
© Macmillan/McGraw-Hill

My body has three sections: my head, my torso and my limbs. My arms and legs are limbs.

Point to this parts in the photo.



❖ Match the words related to the face.



Eyelashes	Forehead	Ear	Cheeck
Chin	Nose	Mouth	Eyebrow

#### **EMOTIONS**

We all have feelings. We show our feelings with our faces by smiling when we are happy or frowing when we are sad.

Look at the words bellow and write them in one of the boxes, drawing that emotion on the blank face.



The five senses. Draw a line from each picture to the matching words.


hear		eye
see	8	nose
smell	- Carrier 1	ear
taste	6	tongue
touch		skin

## **UNIT 2: HEALTHY HABITS**

## some food comes from plants



## some food comes from animals



Circle
in *orange* if animal sorce or *green* if plant



Food we eat can be healthy or unhealthy.



Circle in green healthy food and red unhealthy food.



#### **UNIT 3: LIVING THINGS**

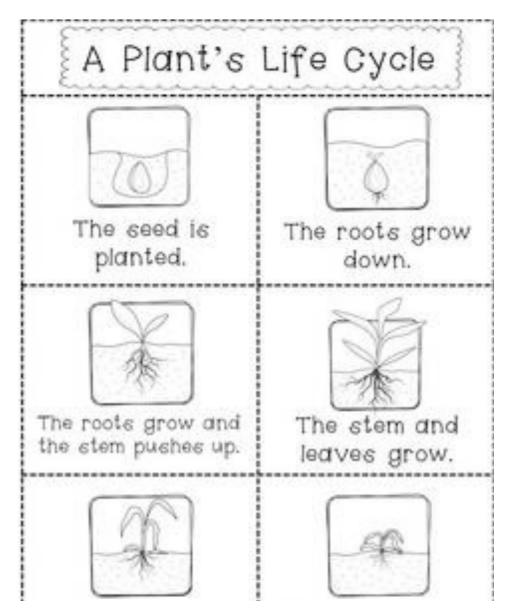
Animals and plants are *living things*. Living things are *born*, they *grow*, they reproduce and they *die*.

Colour the living things.

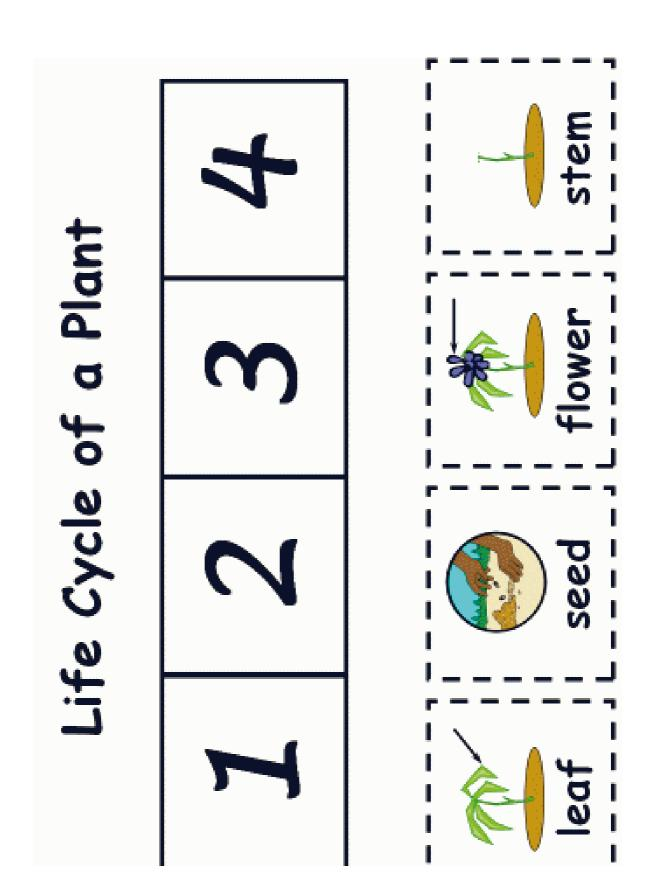


Complete the sentence with words from the picture.

and _	are	non-
living things.		



Cut and stick in the correct order.



#### **UNIT 4: ANIMALS**



## Herbivore



An animal that <u>only</u> likes to eat **plants**.

## Omnivore

An animal that likes to eat plants AND meat.



## Carnivore

An animal that only likes to eat **meat**.



#### Circle all the Carnivores



## Circle all the Omnivores



Animals have different *habitats*. Some animals live on *land* and some animals live in *water* or *air*.



❖ Circle land animals in green and water animals in blue.

? Land & Water Animals Land Animals Water Animals

## **UNIT 5: WHAT IS MADE OF?**

METAL	PAPER	FABRIC
WOOD	GLASS	PLASTIC

## What are these objects made of?



Circle the natural objects and colour them.



## **UNIT 6: HOW DOES IT**

#### **WORK?**

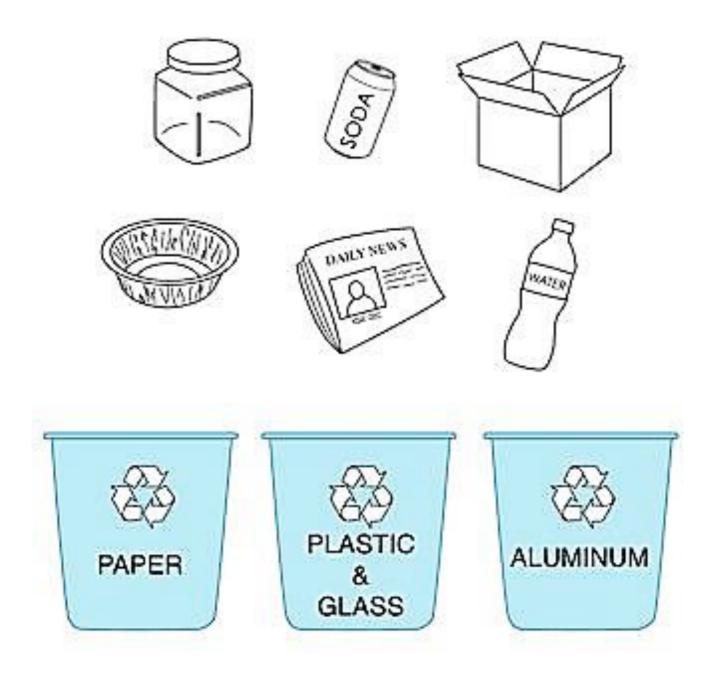
Some machines have a **plug** and use electricity from the **mains**. Other machines use **batteries**.

Not all the things below are powered by mains electricity. Some are powered by batteries. Label each picture with 'mains' or 'batteries'.



REDUCE	REUSE	RECYCLE
Walk or ride a bike instead of driving	Use refillable water bottles	Recycle plastic containers
Use energy efficient bulbs and appliances	Use re- useable grocery bags	Recycle soda cans
Turn the water off when brushing your teeth	Use re- useable lunch boxes	Recycle cardboard boxes
Compost food to change it into rich soil	Use the back side of paper	Recycle paper newspapers and magazines
BUY LESS!	Reuse materials for crafts	Compost leaves and yard waste

❖ Colour each item and match it to the correct bin.



Label the different parts of a computer.

